### STEP BY STEP PROCEDURE FOR ONLINE VOTING

## **Objective:**

- To demonstrate to the students how to vote in the upcoming online student elections.

## **General Prerequisite for voter eligibility:**

i). You must be a bonafide JOOUST student whose status in the system is Active.

## 1. How to access the election portal.

- i) Visit the University website via: <a href="www.jooust.ac.ke">www.jooust.ac.ke</a>
- ii) Click on SAJOOUST ELECTIONS PORTAL button



- iii) Or type in the URL: <a href="https://elections.jooust.ac.ke">https://elections.jooust.ac.ke</a>
- iv) Upon clicking the button or typing the URL, you will be taken to the login page below:



v) Use your student portal credentials to login to the election portal. Make sure you click on the "I'm not a robot" button to be able to login.

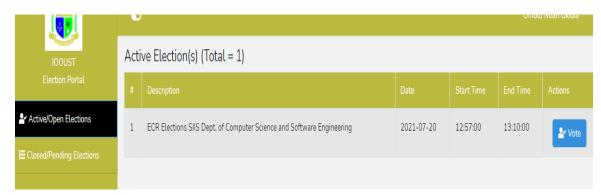
vi) If you have forgotten your password, go to the Student portal and click on forgot password to load the window below:



- vii) Enter your student number and click the reset password button.
- viii) The system will generate a password and send to your registered email address

**NB:** Contact us in case your reset password goes to a wrong email address.

ix) Upon successful login, you will see a page similar to the one below with a list of all active elections in which you are an eligible voter:



#### 2. How to vote:

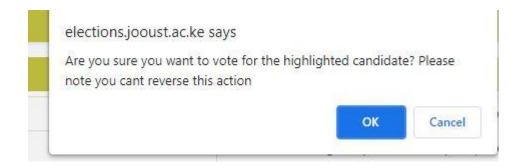
i) Click the "Vote" button in (ix) above to take you to the window below:



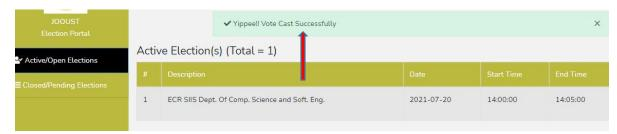
ii) Select the position to vote for to display the candidates in that position as below:



iii) Click the "Vote" button against your preferred candidate, a confirmation message similar to the one below will be displayed.



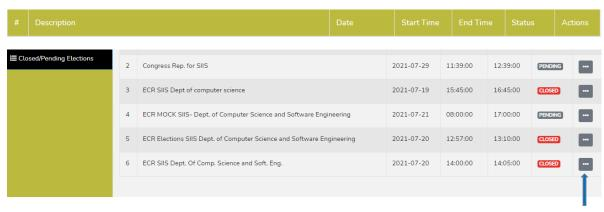
iv) Click "OK" to confirm your vote and a message indicating successful voting will be displayed as below:



v) Once you have voted, the position and the candidates automatically disappear to ensure that you can only vote once per position.

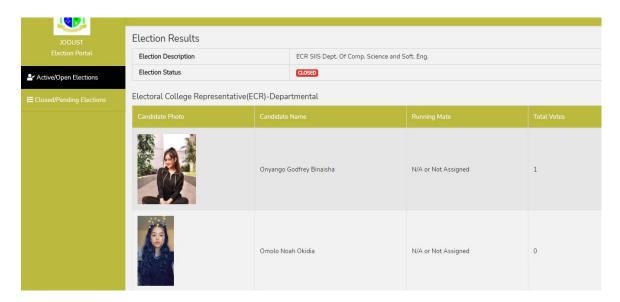
### 3. How to view results.

 i) Click the Closed/Pending Elections button to see the closed election for which you want to view the result as below:



ii) Under Actions, against the closed election for which you want to view results, click the button with three(3) dots as shown in (i) above and select results.

# iii) The result page will be as below:



Note that results shall only be available to the voters after being officially declared and published by the returning officer at the end of each election.

THE END